
$\mathbb{VLS15}$

Low Profile LED Strip Light

- Improves visibility, safety, and efficiency
- 15 mm low profile fits in tight spaces that other lights cannot
- Installs in minutes without impacting existing application framework
- Professional quality and certified product
- EZ-STATUS® models combine illumination and indication



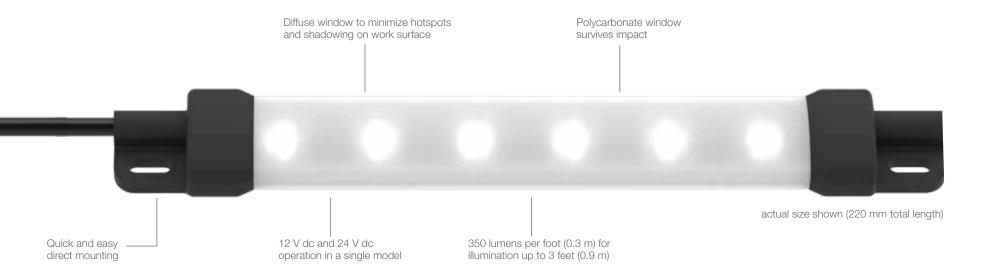




Professional, Low-Profile LED Lighting -

Single Color

- Improve worker performance by lighting under shelves, inside doors, above bins, and in cabinets
- Cascade models require only a single electrical installation
- Setup is quick and easy with simple mounting options, reducing time spent on installation
- Doubles as a detachable concentrated light source for troubleshooting assistance
- Rugged and industrial construction prevents breakage and potential product contamination
- 50,000 hour L70 LEDs ensure long life and minimize maintenance



– Where You Need It

Dual-Color with EZ-STATUS®


- Models are available with two colors in one device
- Combine white illumination with colored indication
- Use two colors for status indication
- Amber LEDs available for photosensitive applications

- Slim, IP66, IP67 rated housing for industrial use
- Available in six lengths from 220 to 1200 mm
- Daisy chain power to multiple lights
- Optional snap clips for easy installation and repositioning

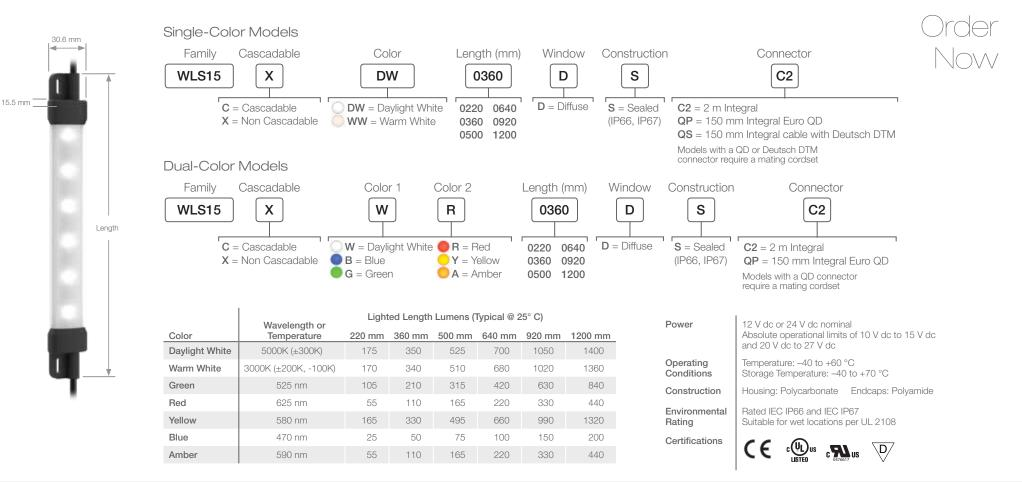


Illumination + Indication

- EZ-STATUS[®] combines illumination and multiple indication capabilities in a single device
- Promotes faster responses to status changes
- Improves ergonomics and limits wasted movement
- Reduces the risk of costly mistakes and accidents







Accessories



LMBWLS15-150S



LMBWLS15MAG LMBWLS15TF (Tape)



PSW-24-1 Power Supply (Adapters included)

Euro-Style Straight connector models listed; for right-angle, add RA to the end of the model number (example, MQDC-406RA)

Deutsch Single-ended cordset with straight connectors for single-colored models MQDC-406 2 m (6.5') MQDC-415 5 m (15') MQDC-430 9 m (30')

4-Pin

2-Pin

DTMC-206

DTMC-215

DTMC-230

2 m (6')

5 m (15')

9 m (30')

Deutsch Double-ended cordset with straight connectors

 4-Pin

 Straight/Straight

 Double-ended

 MQDEC-403SS

 0.91 m (3')

 MQDEC-412SS

 3 m (12')

4-Pin Straight/Right-Angle MQDEC-403RS 0.91 m (3') MQDEC-412RS 3 m (12') MQDEC-430RS 9 m (30')

2-Pin Straight/Straight DTMEC-2005 0.16 m (0.5') DTMEC-206 2 m (6') DTMEC-230 9 m (30')

MQDEC-430SS

9 m (30')

Additional cordset lengths available on bannerengineering.com

BANNER

more sensors, more solutions



LMBWLS15

1-888-373-6767 www.bannerengineering.com